## **AlphaBNWAS**

Bridge Navigational Watch Alarm System

# ALPHATRON Marine



- Compact design to fit in any existing console
- Easy to install and operate
- Set-up is protected by key-switch
- Extendible with other alarm with Alarm Unit



## alphatronmarine.com

# Features

A Bridge Navigational Watch Alarm System (BNWAS) is an aid to help protect the Ship's Officers required to ensure a presence of the Officer of the Watch on the bridge and to carry out one man bridge duties. A BNWAS monitors bridge activity and detects any absence on the bridge that could lead to shipping accidents. The BNWAS system monitors the awareness of the Officer of the Watch (OOW) and warns the Master and/or another qualified Officer if the Officer of the Watch becomes incapable of performing duties through whatever cause.

- Cost effective design
- Operator friendly
- IMO approved
- Flexible configuaration
- Uniform product philosphy

- Extendable by means of extra reset buttons
- Reports to the officer's cabins
- Dimming function
- Possibility to switch on automatically with the autopilot
- Communication interface to VDR and ECDIS (NMEA)



# Integrate in design

The AlphaBNWAS is available in standard- and MF line version. When the AlphaBNWAS system is implemented into an Alphabridge design, a separate version of the control unit will be available with a modified front panel to comply with the recognizable corporate Alphabridge black or grey style.



# Approved system

Ship owners can now meet these requirements in a cost effective way by choosing the Alphatron Watch Alarm system called the AlphaBNWAS. The AlphaBNWAS is a Bureau Veritas MED certified Bridge Navigational Watch Alarm System mandatory on SOLAS vessels of 150GT and up and passenger vessels irrespective of the size of the vessel.

# Alarm stages


### 1st stage alarm

Once the dormant period ends, a visual indication inside the main unit will be activated. If not reset within 15 seconds of the visual indication, an audible alarm is sounded. This main unit is on the bridge and warns the person on watch he should reset the alarm. The alarm can be reset on the main unit or on the remote reset button or with a motion sensor. If the person on watch does not reset the alarm within 30 seconds the second stage alarm will sound.



## 2nd stage alarm

If at the first stage the audible alarm is not reset, 15 seconds after the audible alarm, another audible alarm is sounded in the backup officer's and/or Master's cabin. This can also be done by using the officer's selector switch (optional), that can connect up to 6 different officers cabin units.



## 3rd stage alarm

If at the second stage the audible alarm is not reset, 90 seconds after it, another unique audible alarm with sufficient volume is sounded at the locations of further crew members capable of taking corrective actions. If the officer does not reset within 3 minutes the 3rd stage alarm will sound all over the vessel.

- Except for passenger's vessels, the second and third stage alarm can be combined to sound at all locations. If this is applied, the third stage alarm may be omitted.
- For very large vessels, sufficient time of up to 3 minutes must be accounted for the backup officer or the Master to the reach the Bridge to tend to the situation.



# Specifications |

Power supply	18-28 VDC@180mA max
Input	Reset
Output	4 potential free
Mounting	Flush mount
Protection	Set-up is protected by key-switch
Standard version	72x144x88 (WxHxD); Cut out: 67x139 (WxH)
MF line version	96x180x76 (WxHxD); Cut out: 90x160 (WxH)

Power supply	18-33 VDC@30mA max
Standard flush mount	72x96x70mm (WxHxD) Cut out: 67x91 (WxH)
Standard wall mount	80x105x28mm (WxHxD)
MF line version	96x180x76 (WxHxD); Cut out: 90x160 (WxH)

Power supply	18-33 VDC@30mA max
Standard	72x96x70mm (WxHxD); Cut out: 67x91 (WxH)
MF line	96x180x76 (WxHxD); Cut out: 90x160 (WxH)

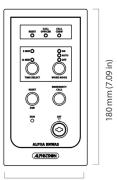
Power supply	18-28 VDC@10mA max
Dimensions	
Standard	72x144x70mm (WxHxD) Cut out: 139x67 mm (WxH)
MF line	96x180x76 (WxHxD); Cut out: 90x160 (WxH)

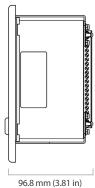
Power supply	18-30VDC@150mA
Interface	Modbus interface (RS485)
Input (digital)	10 digital inputs (NO/NC)
Output	3 group outputs
Input	3 lock inputs
Alarm relay	Potential free alarm relay
Standard	72x144x75mm (WxHxD); Cut out: 139x67 mm (WxH)

Power supply	8-35VDC
Operating Temp	-25°C to + 70°C / IP65
Frequency	400-2850Hz
Standard	98x104mm (RxH)
Specifics	110° angle and 360° overview
Standard	59x107x39mm (WxHxD)

# Tech Specs

### Main unit G-002351



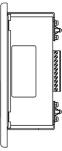


96 mm (3.78 in)

### Buzzer Unit G-002369



180 mm (7.09 in)

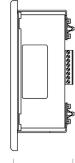


96 mm (3.78 in)

### 75.5 mm (2.97 in)

### Reset Unit G-002368

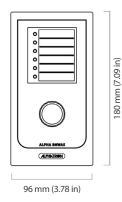


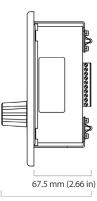


75.5 mm (2.97 in)

96 mm (3.78 in)

### Selector Switch G-002370





105 mm (4.13 in)

## In the box

### AlphaBNWAS MF Line

• AlphaBNWAS Main unit -Alpha MF line	<b>G</b> -002362	OG-002364
AlphaBNWAS Reset unit -Alpha MF line	O G-002365	OG-002368
AlphaBNWAS cabin unit buzzer -Alpha MF line	O G-002366	OG-002369
AlphaBNWAS selector -Alpha MF line	<b>G</b> -002367	OG-002370

### AlphaBNWAS

AlphaBNWAS Main Unit watch alarm, flush mount LR approved	G-002351
AlphaBNWAS cabin unit buzzer, flush mount	G-002352
AlphaBNWAS cabin unit buzzer, wall mount	G-002374
AlphaBNWAS reset button	G-002354
AlphaBNWAS selector switch	G-002355
AlphaBNWAS outdoor wing remote reset	G-002357

### Accessories

AlphaBNWAS 10 Channel Alarm Unit	OG-002350	O G-002353
AlphaBNWAS Alarm horn		G-002356
AlphaBNWAS connectionbox		G-002371
AlphaBNWAS Flush mount bracket for Buzzer-and reset unit mounting		G-002359
AlphaBNWAS wall mounting box		G-002360
<ul> <li>AlphaBNWAS Flush mount bracket for main-unit mounting</li> </ul>		G-002361
AlphaBNWAS NMEA activation unit		G-006949
AlphaBNWAS Main connection board		G-002371
AlphaBNWAS Extension connection board		G-002372
AlphaBNWAS Selector switch connection board		G-002373
AlphaBNWAS motion sensor		G-002375
Cable to connect Main Unit to Main Connection board, 2 meter		NL1-003200





# www.alphatronmarine.com

Alphatron Marine B.V. Schaardijk 23 3063 NH Rotterdam Nederland +31 10 453 4000 info@alphatronmarine.com

België

Japan

Korea

Curacao Frankrijk Duitsland

Maleisië Nederland Polen Singapore Spanje USA



Scan of klik om de webpagina te bezoeken.